

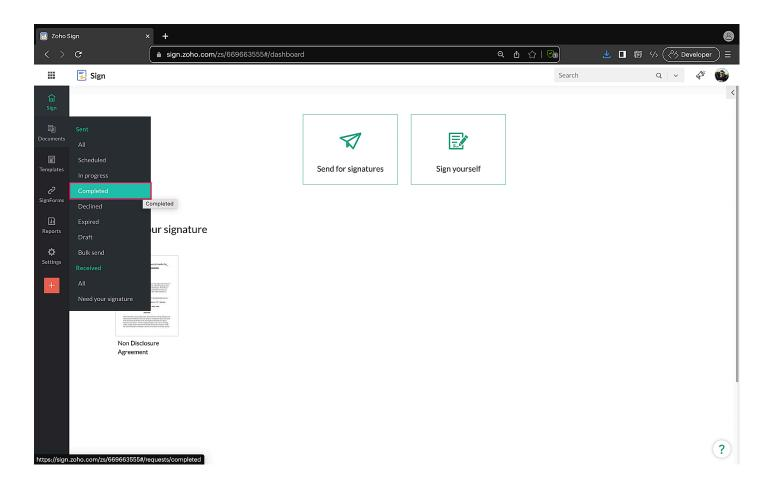
Downloading completion certificate for signed documents

In addition to the document <u>detailed view</u>, Zoho Sign provides the option to download the certificate of completion. This certificate contains a complete audit trail of the signed document. It can be used for legal documentation if the document is tampered with, or if any other legal questions arise.

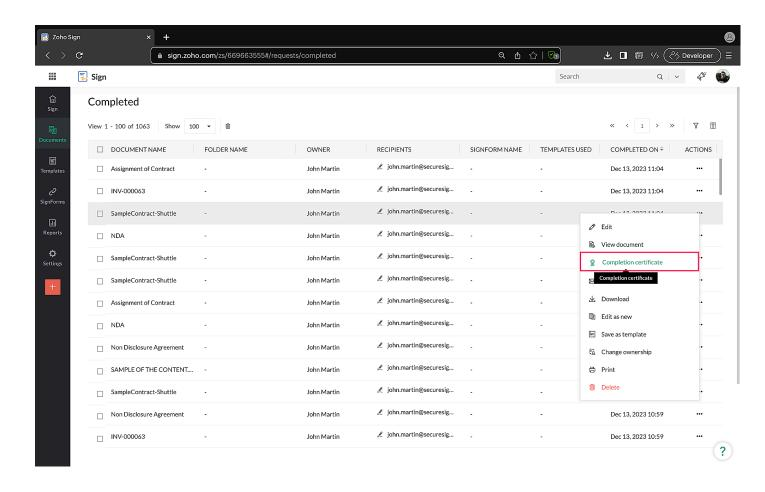
② Please find a sample completion certificate attached at the bottom.

To download the certificate of completion

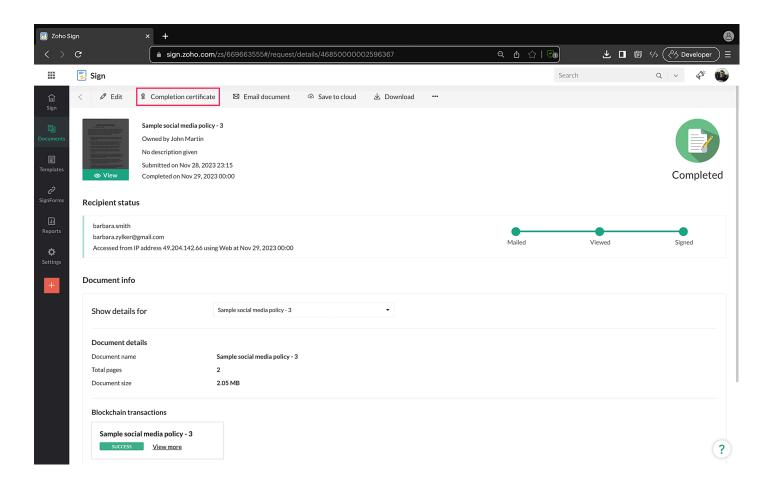
1. From the left navigation pane, hover over *Documents* and click **Completed**.



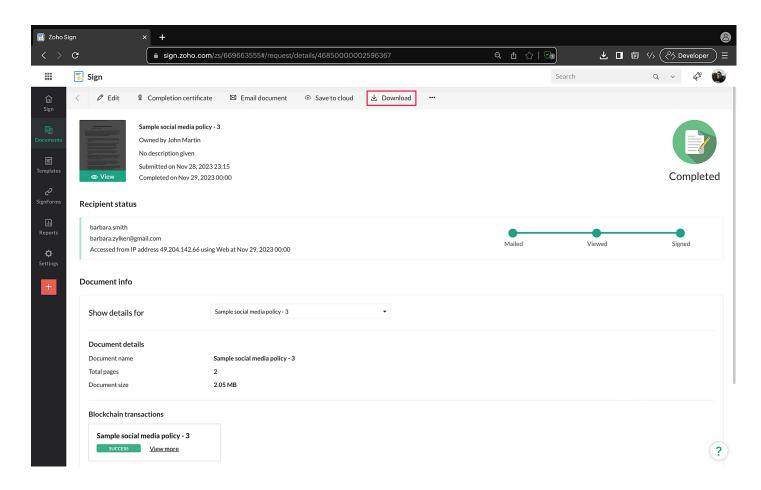
2. Click the ellipsis under the *Actions* menu and click **Completion certificate**.



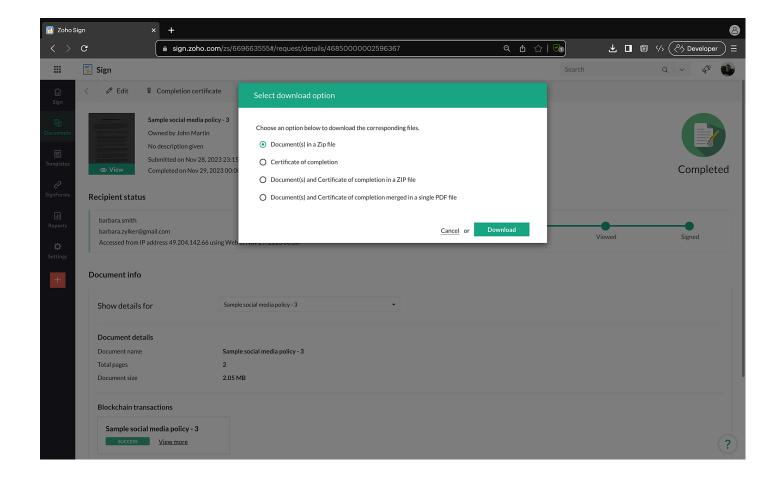
3. Alternatively, click the document's name and click **Completion certificate** at the top of the detailed view screen.



4. To view more download options, from the document's detailed view screen, click on the three dots and select **Download**.



5. Select the desired option and click **Download**.



- 6. Your downloaded certificate of completion will have the following information:
 - The summary of the signing process
 - A complete trail of the transaction in the blockchain.
 - Recipient information and sender information
 - Legal disclosure containing the terms agreed by the recipient before signing.

